

PART NUMBER 11100058

MID-BASS DRIVER

- 3.5-inch , fibreglass outside aluminum voice coil
- 900 Watt continuous program power handling
- 98.5 dB Sensitivity
- 50 Hz 3.0 kHz Frequency range
- Dual-forced air ventilation for minimum power compression
- M-roll surround and exponential cone geometry
- Demodulation ring

HF DRIVER

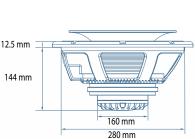
- 2.5-inch Diaphragm, 1.4-inch Exit Throat/pure titanium compression driver 144 mm
- 180 Watt Continuous program power handling
- Frequency range: 700Hz 20kHz
- Direct Drive Voice Coil Assembly
- 3-slot, optimised geometry phase plug
- Aluminum rear cover
- Copper inductance ring for extended response


The CX12N351 is a top class coaxial design that provides an excellent frequency response linearity withvery low distortion. The CX12N351 is powered from an integrated high power neodymium magnetic structure that guarantee high dynamic and sensitivity for both components. The mid-bass section features a 3,5" inside-outside voice coil design that provides a very high power handling, especially in comparison to a standard 3" voice coil. Thanks to an integrated demodulation ring the mid-bass section gets a fastest time response and lower distortion. The compression driver use a 2.5" diaphragm with a 1.4" throat featuring several state of the art technologies.

The diaphragm and suspension are formed from 0.05 mm thick pure titanium.

APPLICATIONS

The CX12N351 coaxial transducer is ideal in premium quality applications where a perfect radial pattern, low distortion and curve response linearity are required. Perfect in high power stage monitors and compact high power reflex enclosures.





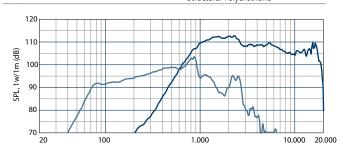


CX12N351 DRIVER

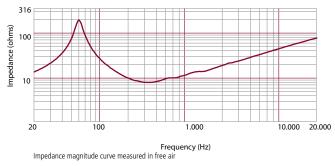
Nominal diameter	35.5/1.4	mm/inch
Rated impedance	8	ohm
Program power	180	Watts
Power handling capacity	90	Watts
Sensitivity 1W, 1m	110	dB
Frequency range	700 - 20000	Hz
Minimum impedance	7.9	ohm
Voice Coil diameter	63.7/2.5	mm/inch
Voice Coil material	Edgewound Aluminum	
Number of layers	1- Outside	
Diaphragm material	Pure Titanium	
Diaphragm design	Dome	
Suspension material	Pure Titanium	
Suspension design	Progressive	
BL factor	10.4	Тхт
Flux density	2.0	Т
Phase plug design	3 slot	
Phase plug material	Aluminum	
Magnetics	Neodymium	
Voice Coil Demodulation	Copper Ring	

CX12N351 HORN

Throat diameter	36/1.4
Nominal coverage (-6dB)	60°
Cut-off Frequency	900
Material	Structural Polyurethane



Frequency (Hz) Frequency response curve of the loudspeaker make in a hemispherical, free field and mounted in a reflex box with an internal volume of 50 litres and tuned at 60Hz, applying a sinusoidal signal of 2.83 V@8 at 1m.



GENERAL SPECIFICATIONS

Nominal Diameter	300/12	mm/inch
Rated Impedance	8	ohm
Program Power ¹	900	Watts
Power handling capacity ²	450	Watts
Sensitivity ³	98.5	dB
Frequency Range	50 - 3000	Hz
Effective Piston Diameter	260/13	mm/inch
Max Excursion Before Damage (peak to peak)	39/1.5	mm/inch
Minimum Impedance	6,8	ohm
Voice Coil Diameter	87/3.4	mm/inch
Voice Coil Material	Copper	
Voice Coil Winding Depth	16.5/0.65	mm/inch
Layers	inside/outside	
Top Plate Thickness	11/0.43	
Cone Material	No pressed pulp	mm/inch
Cone Design	Curved	
Surround Material	Polycotton	
Surround Design	M-roll	
Magnetics	Neodymium	
Demodulation Ring	Aluminum	

THIELE - SMALL PARAMETERS 4

Fs	58	Hz
Re	5.8	ohm
Qms	5.4	
Qes	0.21	
Qts	0.20	
BL	25	Τ·m
Mms	62	gr
Vas	47	liters
Sd	0.053	m ²
Xmax	5.5	mm
Le1K	1.5	mH
Eff	4.4	%
	Re Qms Qes Qts BL Mms Vas Sd Xmax Le1K	Re 5.8 Qms 5.4 Qes 0.21 Qts 0.20 BL 25 Mms 62 Vas 47 Sd 0.053 Xmax 5.5 Le1K 1.5

MOUNTING INFORMATION

Overall Diameter	320/12.6	mm/inch
Bolt Circle Diameter	293-304/11.5-12	mm/inch
Bolt Hole Diameter	6.5/0.3	mm/inch
Front Mount Baffle Cut-out	284/11.2	mm/inch
Rear Mount Baffle Cut-out	284/11.2	mm/inch
Depth	144/5.66	mm/inch
Volume occupied by the driver 6	2.2/0.77	liters/ft3

SHIPPING INFORMATION

Net Weight	5.9/13	Kg/Lbs
Shipping Weight	6.7/14.7	Kg/Lbs

NOTES TO SPECIFICATIONS

1 Program Power is defined as 3 dB greater than AES power. - 2 AES standard. - 3 Sensitivity measurement is based on a 500-2,5 kHz pink noise signal with input power of 2.83V @ 8 Ohms. - 4 Thiele-Small parameters are measured after a 2 hour warm up period running the loudspeaker at full power handling capacity. - 5 The maximum linear excursion is calculated as: (Hvc - Hg)/2 + Hg/4 where Hvc is the voice coil depth and Hg the gap depth. - 6 Calculated for front mounting on 18 mm thick board. The data are not binding; RCF reserves the right to modify the data at any time and without previous notice.